



# **Connector** accessories

CTCS (Compact Transportation Connection System)



# HellermannTyton

Don't look the hard way for the ideal harness fastening solutions... discover them easily in the online Automotive Portal!



www.HellermannTyton.com/ AutomotivePortal

# MADE FOR REAL®

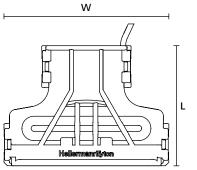
Fixing products for connectors

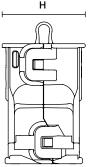
### **Connector Accessory** Backshells, straight

The backshells or covers protecting the individual cables and wires from splashing water and dirt.

#### Features and benefits

- Strain relief for corrugated tubes
- Four shrouded locks
- Strapping points fully integrated with cover for maximum retention of harness
- Nominal diameter printed in backshell
- Insertion support and pre-catch function audible by clicking simplify the closing, laying of the cables and saves time
- Corrugated tube is completely enclosed by backshell, so that tube is not bruised in case of using an additional cable tie and cannot slip out of place especially during movement and vibration
- · Available in V0-material (flame retardent) especially for vehicles used for transportation of passengers





Backshell 180° front view

|      | N .          |    |
|------|--------------|----|
| - "ח | <del>N</del> | _r |
|      |              |    |

| Backshell  | 180° | side | view  |
|------------|------|------|-------|
| DUCKSIICII | 100  | Siuc | VICVV |

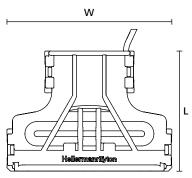
| ТҮРЕ                 | Nominal<br>Ø | Width<br>(W) | Length<br>(L) | Height<br>(H) | Material    | Colour     | Product Family                               | Article-No. |
|----------------------|--------------|--------------|---------------|---------------|-------------|------------|--|-------------|
|                      | 7.5          | 27.1         | 28.9          | 26.0          | PA66, PA6FR | Black (BK) | Backshell B, straight, NW 7.5<br>CTCS-series | 151-02331   |
| BSB180NW7.5          | 7.5          | 27.1         | 28.9          | 26.0          | PA66HS      | Black (BK) | Backshell B, straight, NW 7.5<br>CTCS-series | 151-02332   |
| BSB180NW8.5          | 8.5          | 27.1         | 28.9          | 26.0          | PA66, PA6FR | Black (BK) | Backshell B, straight, NW 8.5<br>CTCS-series | 151-02327   |
| <b>D3D10010000.3</b> | 8.5          | 27.1         | 28.9          | 26.0          | PA66HS      | Black (BK) | Backshell B, straight, NW 8.5<br>CTCS-series | 151-02328   |
| BSA180NW8.5          | 8.5          | 28.1         | 28.9          | 18.1          | PA66, PA6FR | Black (BK) | Backshell A, straight, NW 8.5<br>CTCS-series | 151-02340   |
| BSA 18011W8.5        | 8.5          | 28.1         | 28.9          | 18.1          | PA66HS      | Black (BK) | Backshell A, straight, NW 8.5<br>CTCS-series | 151-02341   |
|                      | 10           | 27.1         | 28.9          | 26.0          | PA66, PA6FR | Black (BK) | Backshell B, straight, NW 10<br>CTCS-series  | 151-02323   |
| BSB180NW10           | 10           | 27.1         | 28.9          | 26.0          | PA66HS      | Black (BK) | Backshell B, straight, NW 10<br>CTCS-series  | 151-02324   |

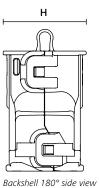


Backshell "Group A" NW8.5 180°.



# Connector Accessory Backshells, straight





Backshell 180° front view

| ТҮРЕ       | Nominal<br>Ø | Width<br>(W) | Length<br>(L) | Height<br>(H) | Material    | Colour     | Product Family                              | Article-No. |
|------------|--------------|--------------|---------------|---------------|-------------|------------|---|-------------|
| BSC180NW13 | 13.0         | 33.7         | 33.8          | 24.0          | PA66, PA6FR | Black (BK) | Backshell C, straight, NW 13<br>CTCS-series | 151-02366   |
|            | 13.0         | 33.7         | 33.8          | 24.0          | PA66HS      | Black (BK) | Backshell C, straight, NW 13<br>CTCS-series | 151-02367   |
| BSD180NW13 | 13.0         | 41.7         | 39.0          | 24.2          | PA66, PA6FR | Black (BK) | Backshell D, straight, NW 13<br>CTCS-series | 151-02443   |
|            | 13.0         | 41.7         | 39.0          | 24.2          | PA66HS      | Black (BK) | Backshell D, straight, NW 13<br>CTCS-series | 151-02445   |
|            | 17.0         | 53.3         | 39.1          | 27.2          | PA66, PA6FR | Black (BK) | Backshell E, straight, NW 13                | 151-02399   |
| BSE180NW17 | 17.0         | 53.3         | 39.1          | 27.2          | PA66HS      | Black (BK) | Backshell E, straight, NW 17<br>CTCS-series | 151-02398   |

Cable Ties and Fixings Fixing products for connectors

and the second

### Connector Accessory Backshells, 90° elbow

The backshells or covers protecting the individual cables and wires from splashing water and dirt.

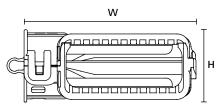
# Features and benefits

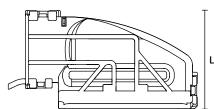
- Strain relief for corrugated tubes
- Four shrouded locks
- Strapping points fully integrated with cover for maximum retention of harness
- Nominal diameter printed in backshell
- Insertion support and pre-catch function audible by clicking simplify the closing, laying of the cables and saves time
- Corrugated tube is completely enclosed by backshell, so that tube is not bruised in case of using an additional cable tie and cannot slip out of place especially during movement and vibration
- Available in V0-material (flame retardent) especially for vehicles used for transportation of passengers

Τ



Backshell "Group A" NW8.5 90°.





Backshell 90° side view

Backshell 90° front view

| jion | VICVV |  |  |
|------|-------|--|--|
|      |       |  |  |

| ТҮРЕ        | Nominal<br>Ø | Width<br>(W) | Length<br>(L) | Height<br>(H) | Material    | Colour     | Product Family                                | Article-No. |
|-------------|--------------|--------------|---------------|---------------|-------------|------------|---|-------------|
| BSB90NW7.5  | 7.5          | 26.7         | 44.4          | 25.9          | PA66, PA6FR | Black (BK) | Backshell B, 90° elbow, NW 7.5<br>CTCS-series | 151-02780   |
| 636901407.5 | 7.5          | 26.7         | 44.4          | 25.9          | PA66HS      | Black (BK) | Backshell B, 90° elbow, NW 7.5<br>CTCS-series | 151-02781   |
| BSA90NW8.5  | 8.5          | 25.6         | 38.8          | 17.5          | PA66, PA6FR | Black (BK) | Backshell A, 90° elbow, NW 8.5<br>CTCS-series | 151-02776   |
| B3A90NVV8.5 | 8.5          | 25.6         | 38.8          | 17.5          | PA66HS      | Black (BK) | Backshell A, 90° elbow, NW 8.5<br>CTCS-series | 151-02777   |
| BSB90NW8.5  | 8.5          | 26.7         | 44.4          | 25.9          | PA66, PA6FR | Black (BK) | Backshell B, 90° elbow, NW 8.5<br>CTCS-series | 151-02784   |
| R2RAOMAA8'2 | 8.5          | 26.7         | 44.4          | 25.9          | PA66HS      | Black (BK) | Backshell B, 90° elbow, NW 8.5<br>CTCS-series | 151-02785   |
|             | 10           | 26.7         | 44.4          | 25.9          | PA66, PA6FR | Black (BK) | Backshell B, 90° elbow, NW 10<br>CTCS-series  | 151-02788   |
| BSB90NW10   | 10           | 26.7         | 44.4          | 25.9          | PA66HS      | Black (BK) | Backshell B, 90° elbow, NW 10<br>CTCS-series  | 151-02789   |
| BSC90NW13   | 13           | 29.5         | 44.1          | 24.1          | PA66, PA6FR | Black (BK) | Backshell C, 90° elbow, NW 13<br>CTCS-series  | 151-02768   |
| B2C90INW13  | 13           | 29.5         | 44.1          | 24.1          | PA66HS      | Black (BK) | Backshell C, 90° elbow, NW 13<br>CTCS-series  | 151-02769   |
|             | 13           | 29.5         | 52.1          | 24.1          | PA66, PA6FR | Black (BK) | Backshell D, 90° elbow, NW 13<br>CTCS-series  | 151-02764   |
| BSD90NW13   | 13.0         | 29.5         | 52.1          | 24.1          | PA66HS      | Black (BK) | Backshell D, 90° elbow, NW 13<br>CTCS-series  | 151-02765   |
| BSE90NW17   | 17           | 36.6         | 64.2          | 24.5          | PA66, PA6FR | Black (BK) | Backshell E, 90° elbow, NW 17<br>CTCS-series  | 151-02772   |
|             | 17           | 36.6         | 64.2          | 24.5          | PA66HS      | Black (BK) | Backshell D, 90° elbow, NW 17                 | 151-02773   |



# Connector Accessory Fixing Slider for 1.0 mm panel thickness

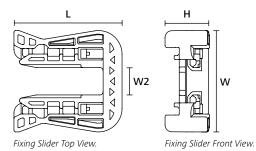
The slider is used to keep the plugs firmly and vibration-proof in place, even when movement acts on it.

#### Features and benefits

- Color coding for panel thickness: red (2.5 mm), yellow (3.0 mm), grey (1.5 mm and 3.5mm), natural (1.0 mm and 1.5 mm)
- Panel thickness is marked on the slider
- Permanent fixation of the connectors in the mounting hole by using the slider
- These parts are also available in V0 material (flame retardent) e.g. for public transport
- Fixing slider fit for the Aptiv connector XS and SP series



Fixing Slider (V0) "Group D" for 1.0 mm panel thickness.



| ТҮРЕ   | Width<br>(W) | Length<br>(L) | Height<br>(H) | Panel<br>Thickness | Material  | Colour          | Product Family                      | Article-No. |
|--------|--------------|---------------|---------------|--------------------|-----------|-----------------|-------------------------------------|-------------|
| FSD1.0 | 36.2         | 42.6          | 14.7          | 1.0                | PBTGF30FR | Natural<br>(NA) | Fixing Slider D, 1.0<br>CTCS-series | 151-02383   |

Fixing products for connectors

### **Connector Accessory** Fixing Slider for 1.5 mm panel thickness

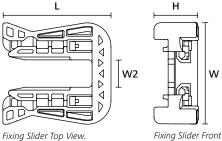
The slider is used to keep the plugs firmly and vibration-proof in place, even when movement acts on it.

#### Features and benefits

- Color coding for panel thickness: red (2.5 mm), yellow (3.0 mm), grey (1.5 mm and 3.5mm), natural (1.0 mm and 1.5 mm)
- Panel thickness is marked on the slider
- Permanent fixation of the connectors in the mounting hole by using the slider
- These parts are also available in V0 material (flame retardent) e.g. for public transport
- Fixing slider fit for the Aptiv connector XS and SP series



Fixing Slider (V0) "Group D" for 1.5 mm panel thickness.



| Fixing Slider Fi | ront View |
|------------------|-----------|
|------------------|-----------|

| ТҮРЕ   | Width<br>(W) | Length<br>(L) | Height<br>(H) | Panel<br>Thickness | Material  | Colour    | Product Family                      | Article-No. |
|--------|--------------|---------------|---------------|--------------------|-----------|-----------|-------------------------------------|-------------|
| FSE1.5 | 36.2         | 56.5          | 14.2          | 1.5                | PBTGF30FR | Grey (GY) | Fixing Slider E, 1.5<br>CTCS-series | 151-02405   |



# Connector Accessory Fixing Slider for 2.5 mm panel thickness

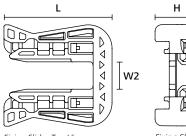
The slider is used to keep the plugs firmly and vibration-proof in place, even when movement acts on it.

#### Features and benefits

- Color coding for panel thickness: red (2.5 mm), yellow (3.0 mm), grey (1.5 mm and 3.5mm), natural (1.0 mm and 1.5 mm)
- Panel thickness is marked on the slider
- Permanent fixation of the connectors in the mounting hole by using the slider
- These parts are also available in V0 material (flame retardent) e.g. for public transport
- Fixing slider fit for the Aptiv connector XS and SP series



Fixing Slider Group A for 2.5 mm panel thickness.





Fixing Slider Top View.

Fixing Slider Front View.

| ТҮРЕ   | Width<br>(W) | Length<br>(L) | Height<br>(H) | Panel<br>Thickness | Material  | Colour   | Product Family                      | Article-No. |
|--------|--------------|---------------|---------------|--------------------|-----------|----------|-------------------------------------|-------------|
| FSA2.5 | 30.0         | 32.0          | 13.2          | 2.5                | PBTGF30   | Red (RD) | Fixing Slider A, 2.5<br>CTCS-series | 151-02345   |
| F3A2.5 | 30.0         | 32.0          | 13.2          | 2.5                | PBTGF30FR | Red (RD) | Fixing Slider A, 2.5<br>CTCS-series | 151-02344   |
| FSB2.5 | 36.0         | 31.9          | 13.0          | 2.5                | PBTGF30   | Red (RD) | Fixing Slider B, 2.5<br>CTCS-series | 151-02309   |
| FSC2.5 | 36.0         | 31.9          | 13.0          | 2.5                | PBTGF30   | Red (RD) | Fixing Slider C, 2.5<br>CTCS-series | 151-02371   |
| F3C2.5 | 36.0         | 31.9          | 13.0          | 2.5                | PBTGF30   | Red (RD) | Fixing Slider C, 2.5<br>CTCS-series | 151-02370   |
| FSB2.5 | 36.0         | 31.9          | 13.0          | 2.5                | PBTGF30FR | Red (RD) | Fixing Slider B, 2.5<br>CTCS-series | 151-02308   |
| FSE2.5 | 36.2         | 56.5          | 13.2          | 2.5                | PBTGF30FR | Red (RD) | Fixing Slider E, 2.5<br>CTCS-series | 151-02409   |

Fixing products for connectors

#### Connector Accessory Fixing Slider for 3.0 mm panel thickness

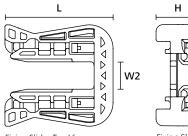
The slider is used to keep the plugs firmly and vibration-proof in place, even when movement acts on it.

#### Features and benefits

- Color coding for panel thickness: red (2.5 mm), yellow (3.0 mm), grey (1.5 mm and 3.5mm), natural (1.0 mm and 1.5 mm)
- Panel thickness is marked on the slider
- Permanent fixation of the connectors in the mounting hole by using the slider
- These parts are also available in V0 material (flame retardent) e.g. for public transport
- Fixing slider fit for the Aptiv connector XS and SP series



Fixing Slider "Group A" for 3.0 mm panel thickness.





Fixing Slider Top View.

Fixing Slider Front View.

| ТҮРЕ   | Width<br>(W) | Length<br>(L) | Height<br>(H) | Panel<br>Thickness | Material  | Colour      | Product Family                      | Article-No. |
|--------|--------------|---------------|---------------|--------------------|-----------|-------------|-------------------------------------|-------------|
| FSA3.0 | 30.0         | 32.0          | 12.7          | 3.0                | PBTGF30   | Yellow (YE) | Fixing Slider A, 3.0<br>CTCS-series | 151-02349   |
| F5A3.0 | 30.0         | 32.0          | 12.7          | 3.0                | PBTGF30FR | Yellow (YE) | Fixing Slider A, 3.0<br>CTCS-series | 151-02348   |
| FSB3.0 | 36.0         | 31.9          | 12.5          | 3.0                | PBTGF30   | Yellow (YE) | Fixing Slider B, 3.0<br>CTCS-series | 151-02305   |
| F3D3.U | 36.0         | 31.9          | 12.5          | 3.0                | PBTGF30FR | Yellow (YE) | Fixing Slider B, 3.0<br>CTCS-series | 151-02304   |
| FSC3.0 | 36.0         | 35.8          | 12.7          | 3.0                | PBTGF30   | Yellow (YE) | Fixing Slider C, 3.0<br>CTCS-series | 151-02375   |
| F3C3.0 | 36.0         | 35.8          | 12.7          | 3.0                | PBTGF30FR | Yellow (YE) | Fixing Slider C, 3.0<br>CTCS-series | 151-02374   |
| FSD3.0 | 36.2         | 42.6          | 12.7          | 3.0                | PBTGF30FR | Yellow (YE) | Fixing Slider D, 1.0<br>CTCS-series | 151-02395   |



# **Connector Accessory** Fixing Slider for 3.5 mm panel thickness

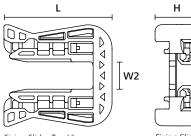
The slider is used to keep the plugs firmly and vibration-proof in place, even when movement acts on it.

#### Features and benefits

- Color coding for panel thickness: red (2.5 mm), yellow (3.0 mm), grey (1.5 mm and 3.5mm), natural (1.0 mm and 1.5 mm)
- · Panel thickness is marked on the slider
- Permanent fixation of the connectors in the mounting hole by using the slider
- These parts are also available in VO material (flame retardent) e.g. for public transport
- Fixing slider fit for the Aptiv connector XS and SP series



Fixing Slider "Group A" for 3.5 mm panel thickness.





Fixing Slider Top View.

Fixing Slider Front View.

| ТҮРЕ   | Width<br>(W) | Length<br>(L) | Height<br>(H) | Panel<br>Thickness | Material  | Colour    | Product Family                      | Article-No. |
|--------|--------------|---------------|---------------|--------------------|-----------|-----------|-------------------------------------|-------------|
| FSA3.5 | 30.0         | 32.0          | 12.2          | 3.5                | PBTGF30   | Grey (GY) | Fixing Slider A, 3.5<br>CTCS-series | 151-02353   |
| FSA5.5 | 30.0         | 32.0          | 12.2          | 3.5                | PBTGF30FR | Grey (GY) | Fixing Slider A, 3.5<br>CTCS-series | 151-02352   |
| FSB3.5 | 36.0         | 31.9          | 12.0          | 3.5                | PBTGF30FR | Grey (GY) | Fixing Slider B, 3.5<br>CTCS-series | 151-02307   |
| FSC3.5 | 36.0         | 35.8          | 12.2          | 3.5                | PBTGF30   | Grey (GY) | Fixing Slider C, 3.5<br>CTCS-series | 151-02379   |

Contraction of the second

# Connector Accessory Protection Caps, female

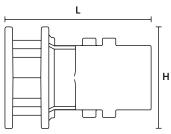
In order to store or transport a connector safely, the connection pins must be protected from splashing water and dirt.

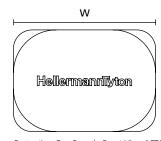
# Features and benefits

- General and transportation assurance
- · Protection of plug connection against splashing water, dust and dirt



Protection cap female.





Protection Cap Female Side View "CTCS".

Protection Cap Female Front View "CTCS".

| ТҮРЕ | Width<br>(W) | Length<br>(L) | Height<br>(H) | Material  | Colour     | Product Family                          | Article-No. |
|------|--------------|---------------|---------------|-----------|------------|---|-------------|
| CPAF | 26.6         | 27.3          | 19.0          | PBTGF30   | Black (BK) | Protection Cap A, female<br>CTCS-series | 151-02916   |
|      | 26.6         | 27.3          | 19.0          | PBTGF30FR | Black (BK) | Protection Cap A, female<br>CTCS-series | 151-02906   |
| СРВЕ | 31.2         | 27.3          | 26.7          | PBTGF30   | Black (BK) | Protection Cap B, female<br>CTCS-series | 151-02918   |
|      | 31.2         | 27.3          | 26.7          | PBTGF30FR | Black (BK) | Protection Cap B, female<br>CTCS-series | 151-02908   |
| CPCF | 32.1         | 27.2          | 26.7          | PBTGF30   | Black (BK) | Protection Cap C, female<br>CTCS-series | 151-02920   |
|      | 32.1         | 27.2          | 26.7          | PBTGF30FR | Black (BK) | Protection Cap C, female<br>CTCS-series | 151-02910   |
| CPDF | 40.1         | 27.2          | 26.7          | PBTGF30FR | Black (BK) | Protection Cap D, female<br>CTCS-series | 151-02912   |
| CPEF | 52.1         | 27.3          | 26.7          | PBTGF30   | Black (BK) | Protection Cap E, female<br>CTCS-series | 151-02924   |




# Connector Accessory Protection Caps, male

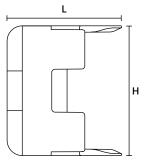
In order to store or transport a connector safely, the connection pins must be protected from splashing water and dirt.

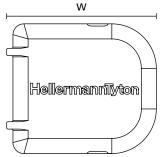
# Features and benefits

- General and transportation assurance
- · Protection of plug connection against splashing water, dust and dirt



Protection cap female mounted at a connector.





Protection Cap Male "CTCS"

Protection Cap Male "CTCS"

| ТҮРЕ | Width<br>(W) | Length<br>(L) | Height<br>(H) | Material    | Colour     | Product Family                        | Article-No. |
|------|--------------|---------------|---------------|-------------|------------|---------------------------------------|-------------|
| СРАМ | 15.2         | 24.5          | 18.7          | PA66, PA6FR | Black (BK) | Protection Cap A, male<br>CTCS-series | 151-02847   |
|      | 15.2         | 24.5          | 18.7          | PA66HS      | Black (BK) | Protection Cap A, male<br>CTCS-series | 151-02819   |
| СРВМ | 21.2         | 24.5          | 18.7          | PA66HS      | Black (BK) | Protection Cap B, male<br>CTCS-series | 151-02821   |
| СРСМ | 21.2         | 28.4          | 18.7          | PA66, PA6FR | Black (BK) | Protection Cap C, male<br>CTCS-series | 151-02851   |
| CPDM | 21.2         | 36.5          | 17.0          | PA66HS      | Black (BK) | Protection Cap D, male<br>CTCS-series | 151-02825   |
| СРЕМ | 21.2         | 48.5          | 17.0          | PA66, PA6FR | Black (BK) | Protection Cap E, male<br>CTCS-series | 151-02855   |